



ECOWALL EMERALD

2023 - 2027

403



An alternative to vinyl

It's time for a new material, one that contributes to a better planet, both for today and for generations to come.

Simply a healthier choice, one that isn't vinyl. We bring you a wallcovering that meets essential technical standards while being ecoconscious.

Combining performance with sustainability and modern aesthetics. Created for residential, commercial and hospitality interiors all over the world.

An ecoconscious solution for every project.
Function meets beauty, durability meets luxury, sustainability meets high performance.



The GREEN & DURABLE SOLUTION for every wall



For commercial spaces & residential interiors A SOLUTION FOR EVERY PROJECT

Suitable for highly demanding environments
Seamless & pre-trimmed
Sold by the metre
Custom colouring: 300 m min.

Ecoconscious & sustainable GREEN UP YOUR WALLS

Created as an alternative to vinyl

Seamless & pre-trimmed

PVC free

Manufactured with recycled fibres

Produced in-house with solar energy

Printed with water soluble inks and without heavy metals

ecowall EMERALD

Product Specifications & Benefits

Composition: Printed non-woven

Weight: $\pm 118 - 335 \text{ g/m}^2$

Roll Width: 100cm

Batching: Since slight variation in shading may occur time to time, it is important that the

roll carrying the same batch number be used in any one area.



Fire Resistant (EU: B, s1-d0; US: class A)



Breathable



Printed with solar energy



Antibacterial finish



Washable



Eco-friendly



Light Resistant



Easy Installation



Seamless



Marine Certified



Manufactured with recycled fibres



SGBC Certified

FURROW



Weight: 311 g/m²
Roll Width: 100cm

Backing: Non-woven




































TERRACOTTA



Weight:325 g/m²Roll Width:100cm

Backing: Non-woven


































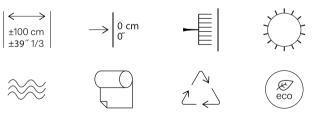


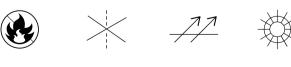
BRUSHSTROKE



Weight: 280 g/m²
Roll Width: 100cm

Backing: Non-woven










WOODLAND



Weight: 322 g/m²
Roll Width: 100cm

Backing: Non-woven

Pattern Match: Reverse Random

































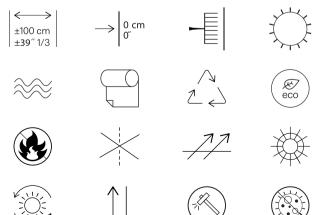




LIMESTONE



Weight:335 g/m²Roll Width:100cmBacking:Non-woven

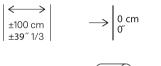




FLAX

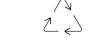


Weight:275 g/m²Roll Width :100cmBacking:Non-woven


















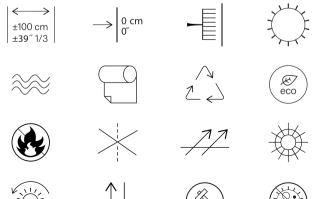




TWILL



Weight: 275 g/m²
Roll Width: 100cm
Backing: Non-woven
Pattern Match: Reverse Random





GRASSCLOTH

*Installation image shown horizontally



Weight: 275 g/m²
Roll Width: 100cm

Backing: Non-woven
Pattern Match: Reverse Random





































KOSA SILK

*Installation image shown horizontally



Weight: 275 g/m²
Roll Width: 100cm

Backing: Non-woven **Pattern Match:** Random Match






































SPUN SILK

*Installation image shown horizontally



Weight: 188 g/m²
Roll Width: 100cm

Backing: Non-woven

Pattern Match: Reverse Random























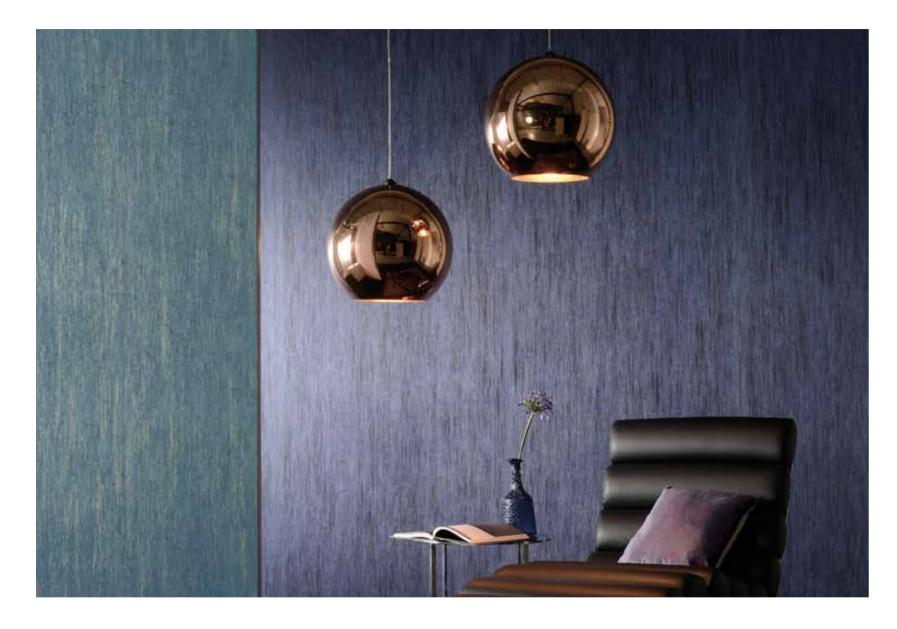








ORGANZA EFFECT



Weight: 196 g/m² Roll Width: 100cm Backing: Non-woven Pattern Match: Reverse Random








































ECO51002




ECO51003

ECO51007









ECO51012


ECO51014

ECO51015






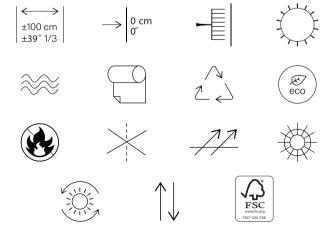
ECO51020



TEXTURED PLAIN



Weight: 196 g/m²
Roll Width: 100cm
Backing: Non-woven



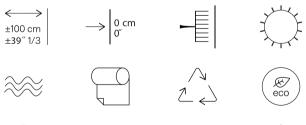


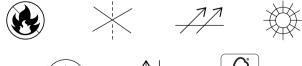
FADED TEXTILE




Weight: 184 g/m²
Roll Width: 100cm

Backing: Non-woven








ZEN

*Installation image shown horizontally



Weight: 310 g/m² Roll Width: 100cm

Backing: Non-woven Pattern Match: Reverse Random

































ECO51300



ECO51301



ECO51302



ECO51303



ECO51304



ECO51305




ECO51306



ECO51307



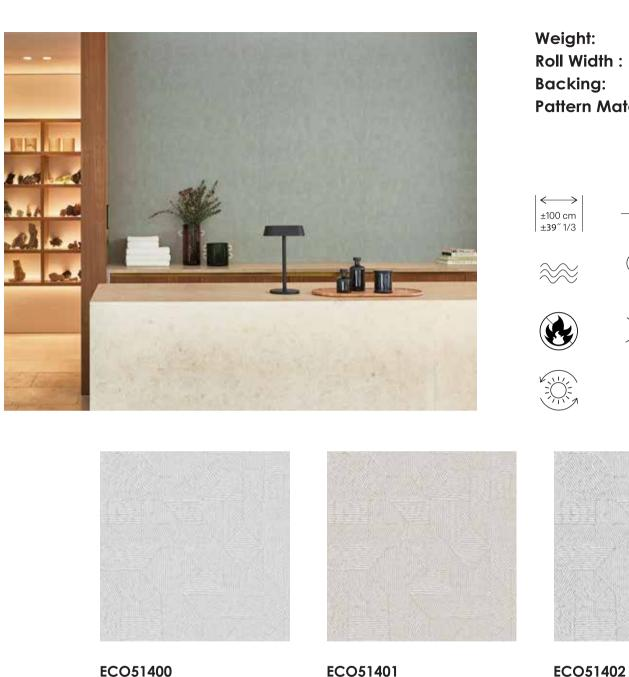




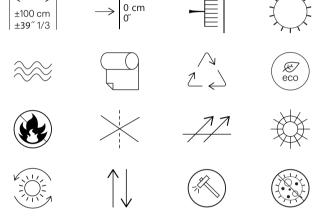
ECO51309



ABYSS







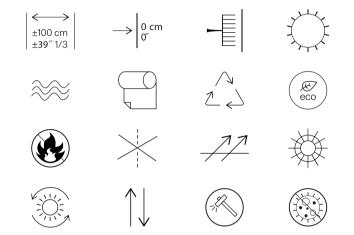





MATRIX



Weight:330 g/m²Roll Width:100cmBacking:Non-wovenPattern Match:Reverse Random





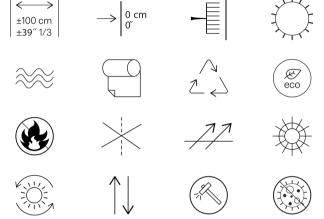


ECO51503 ECO51504 ECO51505


CURRENT



Weight: 290 g/m² Roll Width: 100cm Backing: Non-woven Pattern Match: Reverse Random







ECO51605

PAINTBRUSH





290 g/m² Weight: Roll Width: 100cm Backing: Non-woven Pattern Match: Offset Match







































ECO51700 ECO51701 ECO51702

Installation and Maintenance Guidelines

BEFORE YOU BEGIN

Examine the material carefully to ensure that the pattern, colour, and quality are satisfactory and as ordered. Check that the quantity and dimensions match the required specifications, prior to cutting. In the event that any discrepancies are found, STOP and contact Goodrich Global before proceeding.

We recommend that the wall moisture content does not exceed 4% using a reputable moisture meter, and that active moisture infiltration, condensation, and/or accumulation - particularly in warm, humid climates - is not present. If walls show mould, mildew or visible moisture damage, or if moisture content exceeds recommendations, do not proceed with installation until the condition has been fully corrected under the direction of a qualified professional. Goodrich Global will not be responsible for any performance or quality issues if moisture problems are not addressed before or following installation.

HANGING GUIDELINES

Wallcovering rolls are numbered consecutively and should be cut and installed in reverse sequence, starting with the highest numbered roll. All strips should be hung in sequence as they are cut from the roll, using full widths of material, whenever possible. Install the wallcovering under permanent lighting conditions to evaluate colour and texture uniformity.

When hanging non-reversible or matching patterns, measure the wall height, allowing for pattern match, add 4", and table trim using a straight edge to ensure alignment across seams. Large, dominant pattern repeats require more careful planning as far as starting point, ceiling line, chair rails, door/window headers, etc. Patterns are meant to match at eye level and may run off slightly at the top and bottom of the wall. When hanging textured or random-match patterns, reverse hang alternate strips for a more uniform appearance; overlap and double cut, being careful not to score the wall. If the pattern effect is not acceptable after three strips are hung, re-hang strip #2 without reversing.

If any defect, colour variation, or unacceptable pattern effect is noticeable after three panels are cut and hung, STOP and contact Goodrich Global immediately. Goodrich Global cannot accept any claims on labour or material after more than three lengths have been installed.

ADHESIVE APPLICATION

Apply a uniform coat of a premixed vinyl wallcovering adhesive to the back of the material using a short-napped paint roller or stiff bristle brush (a pasting machine can be used at the installer's discretion). Goodrich WA202 adhesive is recommended for heavyweight vinyl wallcovering. Fold each sheet over and allow up to 10 minutes booking time for the adhesive to penetrate the backing of the lightweight vinyl material (up to 15 minutes for heavyweight vinyl), and to avoid paste drying at the edges.

Goodrich WA202 Wallcovering Adhesive:

- Specially formulated for all types of contract wallcoverings
- Non Hazardous, Non Toxic, Non Flammable, Non-Staining
- Solvent Free and Formaldehyde Free
- VOC is 0.45mg/kg
- Made in England



Complies to:

- ✓ Regulation (EC No 1907/2006)
- ✓ CLP European Regulation (EC)

 No 1272/2008
- **⊌** BS3046/1981



INSTALLATION

Hang the first strip to a plumb line, overlapping the ceiling and baseboard, within 12 minutes of paste application. Use a stiff bristle brush to ensure that the wallcovering makes contact with the wall. A plastic smoother can also be used on non-metallic Vinyls, providing only light pressure is applied (do not use sharp-edged tools). Smooth from the middle to the outside edges, being careful not to stretch the material, and work out all air bubbles. Trim at the ceiling and baseboard with a sharp razor blade. For matched patterns, butt the second strip to the edge of the first and smooth out firmly. When double cutting non-matching patterns, place a 2-3" wide strip behind the seam to avoid scoring the wall. Flatten seams exerting light pressure with a seam roller. Lowadhesive painter's tape can be used to keep the face of the seams clean. Before applying the next strip, trim the top and bottom as with the first panel, and proceed in the same manner around the room.

Avoid cutting narrow widths of material for placement above doors and below windows. Vertical joints should not occur less than six inches from inside or outside corners. When trimming at chair rails and ceilings, always use a broad knife rather than a straight edge. Take extra care in keeping the adhesive off the face of the wallcovering.

Remove excess adhesive immediately with a natural sponge, frequently rinsed in clear, warm water, and dry with a soft, lint free cloth. After installation, the walls and wallcovering should be monitored for potential moisture or vapour infiltration, which must be promptly eliminated.

MAINTENANCE

Most wallcovering is easily cleaned using clear, warm water and mild soap with a natural sponge. A soft cloth or towel should only be used to tamp dry (do not rub). Stubborn stains can be removed with a laundry spot remover or rubbing alcohol. Do not use solvent-based cleaning agents, lacquer thinners, nail polish remover, pine oil, or cleaning agents containing bleach, which may cause discoloration over time.

Note: The above is intended only as a guideline. Wallcovering installations must conform to current hanging instructions included with each shipment. The installer has final responsibility for proper installation and evaluation of jobsite conditions.

ECOWALL EMERALD INDEX

Pattern Name	Weight (g/m2)	Pattern Repeat (cm)		Double on Alexander		5
		Vertical	Horizontal	Pattern Match	Backing	Roll Width
FURROW	311	0	0	Reverse Random	Non-woven	100cm
TERRACOTTA	325	0	0	Reverse Random	Non-woven	100cm
BRUSHSTROKE	280	0	0	Reverse Random	Non-woven	100cm
WOODLAND	322	0	0	Reverse Random	Non-woven	100cm
LIMESTONE	335	0	0	Reverse Random	Non-woven	100cm
FLAX	275	0	0	Reverse Random	Non-woven	100cm
TWILL	275	0	0	Reverse Random	Non-woven	100cm
GRASSCLOTH	275	0	0	Reverse Random	Non-woven	100cm
KOSA SILK	275	0	0	Random Match	Non-woven	100cm
SPUN SILK	188	0	0	Reverse Random	Non-woven	100cm
ORGANZA EFFECT	196	0	0	Reverse Random	Non-woven	100cm
TEXTURED PLAIN	196	0	0	Reverse Random	Non-woven	100cm
FADED TEXTILE	184	0	0	Reverse Random	Non-woven	100cm
ZEN	310	0	0	Reverse Random	Non-woven	100cm
ABYSS	310	0	0	Reverse Random	Non-woven	100cm
MATRIX	330	0	0	Reverse Random	Non-woven	100cm
CURRENT	290	0	0	Reverse Random	Non-woven	100cm
PAINTBRUSH	290	680	0	Offset Match	Non-woven	100cm



ECOWALL EMERALD

2023 - 2027